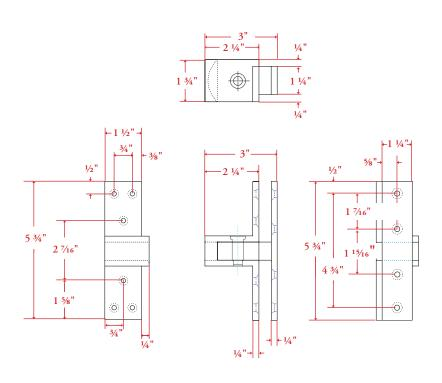
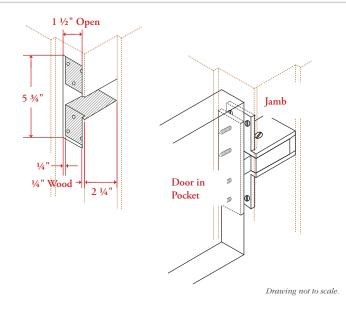
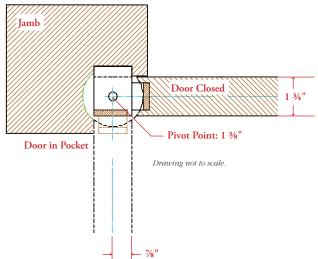


## HARMON HINGE FOR 1 3/4" THICK DOOR







All measurements are in inches unless otherwise noted. Drawing shown at  $\frac{1}{4}$  scale. Please do not scale drawing. Template is for reference only, not mortising purposes. All field cutting and fitting should be done with physical items.